# **Toad Data Point 6.2.3**

# **Release Notes**

Monday, April 29, 2024

#### **Contents**

| About Toad Data Point            |    |
|----------------------------------|----|
| New Features                     | 2  |
| System Requirements              | 8  |
| Resolved Issues and Enhancements | 13 |
| Known Issues                     | 13 |
| Third Party Known Issues         | 19 |
| Getting Started                  | 21 |
| Product Licensing                | 22 |
| Globalization                    | 22 |
| About Us                         | 23 |
| Copyright                        | 23 |

## **About Toad Data Point**

Toad<sup>®</sup> Data Point is a multi-platform database query tool built for anyone who needs to access data, understand data relationships, and quickly produce reports.

With Toad Data Point, you can:

- Connect to almost any database or ODBC data source (see the Release Notes for a list of tested ODBC connections)
- · Write SQL queries and join data across all platforms
- · Automate and schedule frequent and repetitive tasks
- · Streamline data collection
- · Collaborate with team members
- · Export data in a variety of file formats

Toad Data Point provides a full-featured Database Explorer, Query Builder, and Editor for the following databases:

- Oracle<sup>®</sup>
- SQL Server<sup>®</sup> and SQL Azure
- IBM® DB2® (LUW and z/OS)
- SAP<sup>®</sup> ASE, IQ, SQL Anywhere, and HANA
- Teradata<sup>®</sup>
- MySQL
- Snowflake<sup>®</sup>

Toad Data Point also provides querying and reporting functionality via the following provider types:

- ODBC
- · Business Intelligence and NoSQL data sources

- Microsoft<sup>®</sup> Excel<sup>®</sup>
- Microsoft Access<sup>®</sup>

#### **ODBC Connections**

The purpose of the ODBC provider is to offer basic connection and querying capabilities to any database that supports an ODBC 3.0 or later driver. For a list of databases tested with the ODBC provider, see the System Requirements in the Release Notes. This form of connectivity allows connections to databases such as Netezza, IBM iSeries, Ingres, and Vertica™. Because this form of connectivity is generic, it is not full-featured and may not be as robust as the fully-exploited providers for the other databases.

#### **Business Intelligence and NoSQL Data Sources**

Toad Data Point provides users with the ability to connect to non-traditional data sources, such as Business Intelligence and NoSQL sources. You can connect to these data sources and explore data and objects, query data, report results, and automate tasks.

The following data sources are supported:

| Business<br>Intelligence | Oracle Business Intelligence Enterprise Edition (OBIEE), SAP Business Objects™, Salesforce <sup>®</sup> , Microsoft SQL Server Analysis Services, Google Analytics™, OData, and SharePoint <sup>®</sup> |
|--------------------------|---|
| NoSQL                    | Azure Table Services, Cassandra™, Cloudera Impala, DynamoDB, HBASE™, Hive™, MongoDB™  |

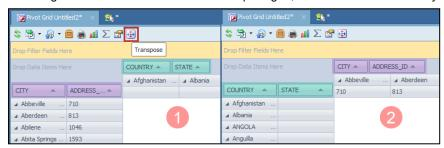
Toad Data Point 6.2.3 is a minor release with new features, security enhancements, and resolved issues.

### **New Features**

In Toad Data Point 6.2.3 the following new features were implemented:

#### **Transpose Option in Pivot Grid**

With the Transpose option, pivot data can be rearranged and prepared for export with just a single click. Seamlessly switching rows and columns within the same pivot grid, users can make data analysis process more efficient:



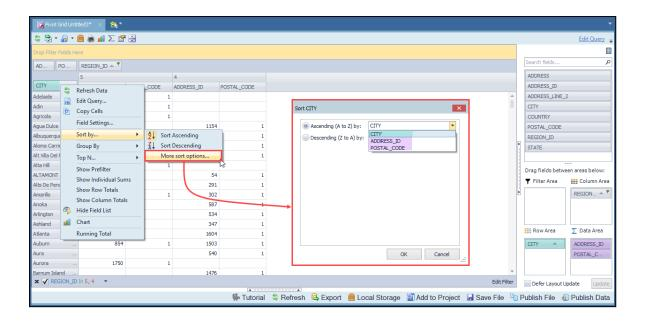
#### **Advanced Sorting Options in Pivot Grid**

With the enhanced sorting capabilities in the Pivot grid, data analysts can now precisely organize their data before exporting. The new sorter allows sorting data based on fields present in the Data area, expanding analysis possibilities.

There are two ways to sort data in the Pivot grid:

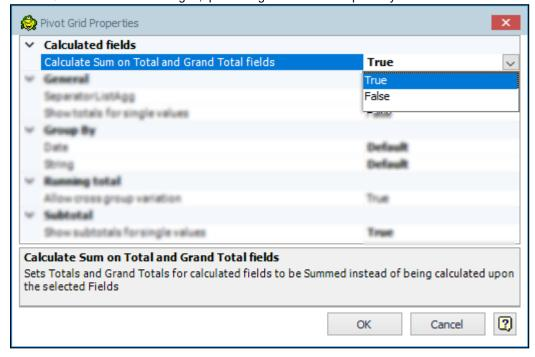
- Simply right-click on the Column or Row area and select "Sort by..." to choose between ascending and descending sorting methods for quick and straightforward data arrangement
- Using the "More sort options..." from the Row or Column area context menu where you can additionally use columns from the Data area for sorting

This enhanced sorting empowers you with complete control over your data layout, enhancing your analyses and reports.



#### Adaptable Total and Grand Total Calculation Mode

Toad Data Point 6.2 introduces a new calculation approach for Total and Grand Total in the Pivot Grid. This additional option allows users to prioritize the summation of calculated fields over the traditional calculation of sums. To ensure a smooth transition, the default calculation for Total and Grand Total columns/rows remains unchanged, preserving backward compatibility:

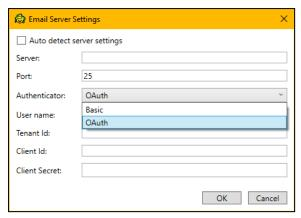


When exporting the Pivot Grid, chosen settings for Total and Grand Total columns will be reflected, with the exception of "Excel Pivot" due to an existing issue in Excel.

#### **Enhanced Email Server Security with Modern Authentication Support**

Toad Data Point and Toad Workbook are introducing modern authentication support, enhancing the security of connections to email servers.

This update provides users with the flexibility to select between Basic and OAuth authentication methods. The default authenticator remains as Basic, preserving familiarity for users. Opting for OAuth authentication grants access to additional options such as Tenant ID, Client ID, and Client Secret, ensuring a heightened level of security and customization in their email server connections:



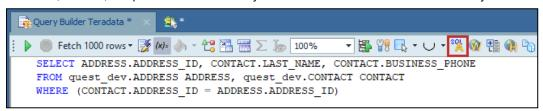
#### Change connection improvements

In Toad Data Point and Toad Workbook, connection changes have been enhanced, resolving issues with additional temporary tabs, and minimizing delays during connection adjustments. The improved functionality ensures a smoother process by deferring the checking of objects in the changed connection until after running a query, resulting in more efficient workflows.

#### **Enhanced Teradata Query Builder performance**

In the Query Builder, users can now choose between ANSI and Teradata native syntax to build queries. This flexibility allows users to select the syntax that aligns with their preferences, and cost savings by reducing query execution times (using the native Teradata syntax).

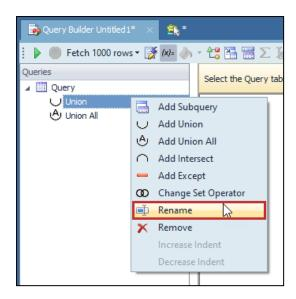
Both syntaxes seamlessly integrate into the Visualization process, ensuring that downstream steps like pivot, transform, cleanse, and publish work effortlessly with either ANSI or native Teradata SQL syntaxes:



If a Teradata connection is used in the Cross-Connection Query Builder, this feature is not supported.

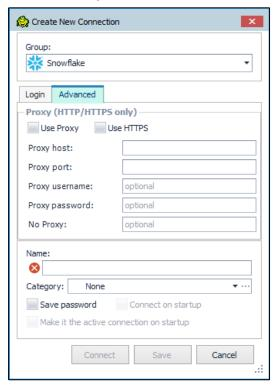
### Visual rename of the Union/Union All operators in the Query Builder tab

In this release of Toad Data Point, Union and Union All operators now can be renamed directly in the Query Builder tab, by using the Rename option from the right-click context menu. This enhancement aims to improve query clarity, particularly in large and complex queries, providing users with a more organized and user-friendly query-building experience:



### Added Proxy option for Snowflake connection

Toad Data Point users can now utilize the Proxy option when connecting to Snowflake. The enhanced Advanced tab in the Connection window allows users to seamlessly configure and manage proxy details. Whether choosing HTTPS or a standard proxy, users have the flexibility to customize their Snowflake connections, ensuring a secure and seamless experience:

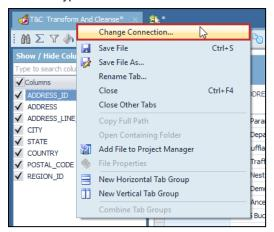


For optimal feature performance, it is advised to upgrade to Snowflake ODBC version 25.2.12 or later.

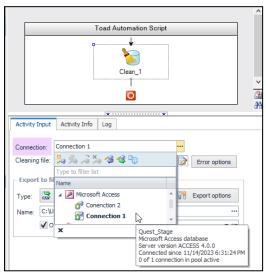
#### **Change Connection Functionality in Transform and Cleanse Tab**

In Toad Data Point 6.2, the Change Connection option is available on the Transform and Cleanse tab, mirroring the existing feature on the Pivot Grid tab. This enhancement simplifies the process of using a single template across multiple connections to the same data source, eliminating additional steps. Right-clicking on the Transform and

Cleanse tab reveals the Change Connection option, making it easy to seamlessly switch between connections of the same type of data source:



Furthermore, the Automation tab introduces an option for choosing connection for the Clean Data step, providing consistent connection management throughout the workflow:



### Added support for the SAP HANA Cloud native connection

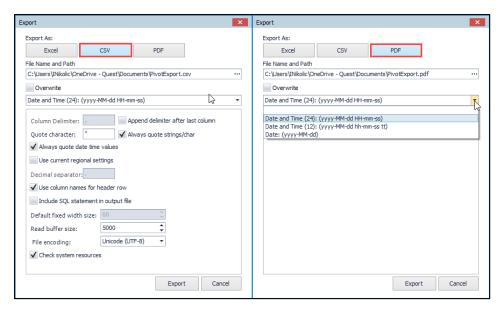
Toad Data Point now supports SAP HANA Cloud native connections. This enhancement expands users connectivity options, providing a seamless and efficient experience when working with SAP HANA Cloud databases.

#### **Enhanced Export Options for PDF and CSV Files**

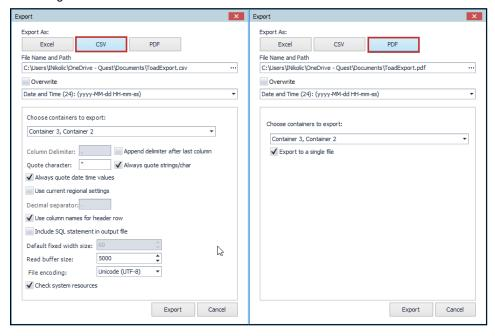
Toad Data Point 6.2 and Toad Workbook 6.2 introduce enhanced export options for PDF and CSV files based on valuable user feedback. This improvement brings a new level of flexibility and a seamless experience when exporting data.

In Toad Data Point's Pivot Export, when opting for PDF, users will now encounter an enriched "Export As" window. This window provides a manually editable "File Name and Path" field and an Eclipse button for convenient file location selection. File names can be customized with different suffixes.

CSV Export now brings additional options to ensure a consistent and intuitive export from the Pivot grid:



The Dimensional View Export changes introduce additional options for PDF and CSV exports, allowing users to selectively export containers. In the case of PDF export, there is an option to export specifically chosen containers into a single PDF file:



#### **Idea Pond**

Got a great idea for a new Toad Data Point feature or enhancement? Share it with the Development Team and the Community by posting it on Idea Pond.

Visit Toad Data Point - Idea Pond where you can submit your ideas. You can also read and vote on the enhancement ideas submitted by other Toad users.

### **Learn More**

Remember, you can find blogs, videos, and forums at the Toad Data Point Community.

- Toad Data Point Videos Learn about new features from product video demos.
- Toad Data Point Forum Find answers to your questions in the forums.
- Toad Data Point Blog Learn tips and tricks from blog posts.
- Toad Data Point Idea Pond Submit your idea to the Development Team.

# **System Requirements**

## **Client Requirements**

Before installing Toad, ensure that your client system meets the following minimum hardware and software requirements:

| Requirement   | uirement Details  |  |  |
|---|---|--|--|
| Platform  | 2 GHz processor (recommended minimum)   |  |  |
| Memory  8 GB of RAM minimum, 16 GB recommended Additional RAM Requirements: Using Local Storage, Cross-Connection Query Intelligence connections, or NoSQL connections can require an additional 500 These features start processes (mysqld.exe, hubproxy.exe) which persist for the session.  Note: The memory required may vary based on the following:  Applications that are running on your system when using Toad  Size and complexity of the database  Amount of database activity |   |  |  |
|   | Number of concurrent users accessing the database   |  |  |
| Hard Disk<br>Space  | 800 MB to install Toad 450 MB to run Toad Additional Recommendations: For retrieving large queries, allow 10 GB free disk space (or more, depending on the size of the data being retrieved). After retrieving 2500 rows, Toad saves data in a TMP (.tmp) file in the user's Temp directory. These TMP files are deleted when Toad closes.                          |  |  |
| Operating<br>System   | Windows Server® 2012 Windows Server® 2012 R2 Windows Server® 2016 Windows Server® 2019 Windows Server® 2022 Windows® 8.1 (32-bit or 64-bit) Windows® 10 Windows® 11   |  |  |
| .NET<br>Framework   | Microsoft® .NET Framework 4.7.2  Teradata® .NET Data Provider  You must install the Teradata .NET Data Provider (13.10 or later) to use a Teradata native connection in Toad.  Note: To use a Teradata connection in a cross-connection query, you must also install a Teradata (13.10 or later) ODBC driver.   |  |  |
| Additional<br>Software  | Visual C++ Redistributable for Visual Studio 2019. This software is required. It is included in installation using the .exe installer. If using the .msi installer, ensure that this software is installed prior to installation. See Visual C++ Redistributable for VS 2019.  For 64-bit Toad Data Point, both 32-bit and 64-bit Visual C++ packages are required. |  |  |
| Database Client   | DB2® Client   |  |  |
|   |   |  |  |

| Requirement  | Details   |
|--------------|---|
|              | Toad no longer installs a DB2 Client along with the Toad application. When connecting to a DB2 database, ensure that you have a DB2 Client or IBM Data Server Driver installed. Toad supports DB2 Client versions 9.7.6 through 11.1.   |
|              | Oracle® Client  |
|              | Toad can connect to Oracle using Direct Connect (no Oracle Client required) or using an Oracle Client or Oracle Instant Client. However, if you want to use LDAP, you must install an Oracle Client. Toad supports 9i or later Oracle Clients and Oracle Instant Clients.   |
|              | Notes:  |
|              | You cannot use Oracle Direct Connection in a cross-connection query.  |
|              | <ul> <li>To use an Oracle connection in a cross-connection query, you must install an Oracle<br/>Client (full install) or you must install the Oracle Instant Client plus the Oracle ODBC<br/>driver.</li> </ul>  |
| ODBC Driver  | In order to create a native Snowflake connection, you must install the ODBC Driver 2.24.2 (or later) provided by Snowflake. Upon installing and configuring the driver, Toad Data Point will be set for this type of connection.  |
|              | <b>Note:</b> New versions of the Snowflake ODBC Driver are backward-compatible, but there is no guarantee that earlier versions are forward-compatible. Active monitoring and maintaining of installed versions is advised.   |
|              | For more information regarding the process of creating Snowflake connections, please refer to the Installation Guide and User Guide.  |
|              | To create a connection to an Amazon Redshift database you must install the Amazon Redshift ODBC driver 1.3.1.1000 (or later version) on client computers accessing an Amazon Redshift data warehouse. For each computer where you install the driver, there are the following minimum requirements that you can find on the Amazon Redshift Web site. |
|              | For more information regarding the process of creating Amazon Redshift connections, please refer to the Installation Guide and User Guide.  |
| Additional   | Web Browser   |
| Requirements | Microsoft® Internet Explorer® 11 or later   |
|              | Screen  |
|              | Recommended maximum DPI settings for Toad are 125%. It is possible to use Toad up to 200% but some dialog windows will not be completely usable anymore.  |
|              | Maximum tested resolution for Toad is 3800 x 2160 px.   |

## **Server Requirements**

Before installing Toad, ensure that your server meets the following minimum hardware and software requirements:

| Requirement     | Details  |
|-----------------|--|
| Native Database | Toad supports the following databases:                                     |
| Server          | Oracle 10g R2, 11g, 11g R2, 12c, 12c R2, 18c                               |
|                 | Toad has been tested on Oracle Exadata 2.0 running Oracle database 11g R2. |
|                 | SQL Server 2012 and SQL Server 2012 Express                                |
|                 | SQL Server 2014 Enterprise and SQL Server 2014 Express                     |
|                 | SQL Server 2016  |
|                 | SQL Server 2017  |
|                 | SQL Server 2019  |
|                 | Notes:   |
|                 | SQL Server Compact Edition is not supported.                               |

| Requirement               | Details  |  |  |  |
|---------------------------|--|--|--|--|
|                           | Storage Management is not available on SQL Server Express.  IBM DB2 for LUW 9.7, 10.1, 10.5, 10.5.0.5, 11.1, 11.5  IBM DB2 for z/OS 11, 12  Note: Toad may support IBM DB2 Express and SWE in addition to listed above servers but note that no testing was performed on it.  Note: Windows 8, 10 and Windows Server 2012 require the following Fix Pack in order to ensure registration of DLLs in Global Assembly Cache:   |  |  |  |
|                           | IBM DB2 LUW 10.5   Fix Pack 4  |  |  |  |
|                           | MySQL 5.0, 5.1, 5.5, 5.6, 5.7  MariaDB 5.5.5, 10.2.8, 10.3.2 (using MySQL provider)  SAP ASE 15.5, 15.7, 16 SP03  SAP IQ 15, 16  SAP SQL Anywhere 16  SAP HANA SPS 08, SPS 09, SPS 10, SPS 11, SPS 12, SAP HANA 2.0, SAP HANA 2.0  SPS 02  SAP HANA Cloud Databases  |  |  |  |
|                           | Teradata 12.0, 13.0, 13.10, 14, 15, 16  Access® 2007, 2010, 2013, 2016  Note: To use Access 2016 64-bit to connect to an Access database in Toad, the Microsoft Access Database Engine is required and might not be included in the Access installation. The engine must match the architecture (bitness) of Toad.  Excel® 2003, 2007, 2010, 2013, 2016  Note: To use Excel 2016 64-bit to connect to an Excel or .csv file in Toad, the Microsoft Access Database Engine is required and might not be included in the Excel installation. The engine must match the architecture (bitness) of Toad.   |  |  |  |
| ODBC Database<br>Server   | Toad Data Point allows you to create a connection to a database that supports an ODBC 3.0 or later driver. ODBC connectivity provides basic querying capability, but may not be as full-featured as a native connection in Toad. Toad has been tested on the following databases, using an ODBC connection:  • DB2 for i5/OS V5R4 and IBM i 6.1, 7.3  • EDB Postgres Advanced Server 10  • Greenplum® Database  • Informix Dynamic 10.00, 11.0 (limited testing)  • Ingres Community Edition 2006 R2 on Windows 32-bit (limited testing)  • Netezza Data Warehouse Appliance 4.6.6, 6.0, 7.0, 7.2.1  • PostgreSQL® 9.5, 9.6.3, 10  • Vertica 4.1, 5.0, 5.1 (with 4.0, 4.1 ODBC driver), 6.0 (with 6.0 ODBC driver), 6.1, 7.0, 8.1, 9.0  Note: For a list of databases that are not supported, see Known Issues in the Release Notes. |  |  |  |
| Cloud Database<br>Service | Oracle databases running on Amazon EC2 SQL Azure and Azure SQL Data Warehouse  Note: To be able to utilize a majority of Toad functionality, please grant VIEW   |  |  |  |

| Requirement                              | Details   |  |  |  |
|--|---|--|--|--|
|  | DEFINITION on the SQL Azure databases you want to work with. SQL Server databases running on Amazon EC2 Toad can manage Amazon RDS and any other cloud or service offering compatible with MySQL.   |  |  |  |
| Business<br>Intelligence<br>Connections  | Toad has been tested with, and supports, the following Business Intelligence platforms:  SAP Business Objects XI 3.1, 4.1  Oracle Business Intelligence Enterprise Edition 12.2  Salesforce.com®  Microsoft SQL Server Analysis Services 2016  Google Analytics™  OData version 4  SharePoint® Server 2013  |  |  |  |
| NoSQL<br>Connections                     | Toad has been tested with, and supports, the following NoSQL platforms:  Azure Table Services  Apache Cassandra™ 3.11.0  Amazon DynamoDB  Apache HBASE™ 1.2.6  Apache Hive™ 2.1.0  Cloudera Impala 2.9.0, 3.2.0 with CDH 6.3.2. Toad Data Point has been certified by Cloudera.  MongoDB™ 3.4.6, 3.4.9, 4.0   |  |  |  |
| Toad Intelligence<br>Central             | This release of Toad Data Point has been tested with Toad Intelligence Central 5.6.  Note: Some publishing features in this release of Toad might not be supported in earlier versions of Intelligence Central. For more information about compatibility between Intelligence Central versions and Toad Data Point 6.2.3 features, see the New Features section of the Toad Data Point Release Notes.   |  |  |  |
| VM and Cloud<br>Platform<br>Environments | In general, the databases and data sources listed in this table are also supported when installed on a virtual machine (VM) or cloud platform. See the database or data source documentation for more specific information.   |  |  |  |
| Additional Testing                       | <ul> <li>Data Set Size</li> <li>The following Toad Data Point functionality has been tested with data sets of up to 5 million rows: SQL Editor, Data Compare, Import Wizard, Export Wizard, Publishing Data to Intelligence Central.</li> <li>For the following Toad Data Point modules, working with very large data sets can impact performance. For best results in these areas, work with data sets of less than 1 million rows: Dimensional Viewer, Pivot Grid, manually sorting a result grid, performing more than one Data Compare at a time (such as running multiple Data Compare Automation scripts simultaneously).</li> <li>Notes: <ul> <li>Performance can vary based on available disk space and memory, CPU speed, and the bitness of Toad, as well as the type and number of columns.</li> <li>It is recommended to use Toad Data Point 64-bit when working with large data sets.</li> <li>Import and export functionality was tested with .csv files.</li> <li>Performance testing was conducted using Toad Data Point 64-bit.</li> </ul> </li> </ul> |  |  |  |

| Requirement | Details   |
|-------------|---|
| Security    | <ul> <li>Starting with Toad Data Point 5.5, the TLS protocol v1.2 or above is required for<br/>MySQL data sources that use cross-query connections and store data in MySQL<br/>embedded hub.</li> </ul> |
|             | <ul> <li>Starting with Toad Data Point 6.0 the TLS protocol v1.2 or above is required when<br/>establishing secure connections to MySQL data sources</li> </ul>   |

#### **Virtualization Support**

| Requirement                   | Details   |
|-------------------------------|---|
| Application<br>Virtualization | When deploying Toad in a virtualization environment, for best results ensure the system accurately reflects the applicable client hardware and software requirements listed in this document.                                   |
|                               | Toad has been developed using Microsoft guidelines (see Remote Desktop Services programming guidelines) and can be deployed and operated in virtualization environments such as Citrix XenApp, Microsoft App-V, and VirtualBox. |
|                               | See "Install Toad on Citrix Systems" (page 1) for more information.   |
| Server                        | Toad has been tested with the following:  |
| Virtualization                | Oracle VM 3.1 running on Red Hat Enterprise Linux 64-bit with Oracle 11gR2  |
|                               | <ul> <li>Oracle VM 2.2 running on Windows 2008 32-bit with Oracle 11gR2</li> </ul>  |

#### **User Requirements**

User Requirements to Install Toad

Only Windows Administrators and Power Users can install Toad.

Note: The following exceptions exist for Power Users:

• (DB2 only) A Power User can install Toad as long as this user belongs to the DB2ADMNS or DBUSERS group.

If an Administrator installs Toad, the Administrator can share the Toad shortcut icon on the desktop and menu items with any user—a Power User, Restricted User—on the computer.

If a Power User installs Toad, a Restricted User cannot do the following:

- Associate file extensions.
- View the Toad shortcut icon on the desktop or the Toad menu options in the Windows Start menu. As a workaround, Restricted Users can create a shortcut to Toad from the install directory and place the shortcut on their desktop.

User Requirements and Restrictions for Running Toad

The following describes the requirements and restrictions for users who launch and run Toad:

- (DB2 only) A Windows Power User or Restricted User must belong to the DB2ADMNS or DB2USERS group. To add the user to one of these groups, select Start | Control Panel | Administrative Tools | Computer Management | System Tools | Local Users and Groups | Groups | DB2ADMNS or DB2USERS.
- (DB2 only) A Windows Power User or Restricted User does not have the authority to add or remove DB2 catalog entries using the Toad Client Configuration wizard. However, these users can use the Import Profile function in the Toad Client Configuration wizard to import catalog entries to Toad.
- (DB2 only) To take full advantage of Toad for DB2 LUW functionality, the user ID specified in the Toad
  connection profile for each DB2 for LUW database connection requires the authorizations listed in the
  following document:

ToadDB2LUWAuthorizations.xls

• (DB2 only) As a minimum requirement to manage a DB2 for z/OS subsystem in Toad, the user ID defined in the Toad connection profile for the subsystem must either have SYSADM privileges or SELECT privileges

on the DB2 catalog tables. For a complete list of authorizations (and corresponding GRANT statements) a user requires to take full advantage of Toad for DB2 z/OS functionality, refer to the following document:

#### ToadDB2zOSAuthorizations.doc

• To create or modify the QuestSoftware. ToadSecurity table to enable Toad Security, the user who maintains this table must have privileges to create, insert, update, and delete it. All other users need only the ability to read the QuestSoftware. ToadSecurity table to use Toad Security features.

## **Resolved Issues and Enhancements**

The following is a list of issues addressed and enhancements implemented in this release of Toad Data Point:

#### Resolved Issues in 6.2.3

| Feature            | Resolved Issue / Enhancement  | Defect ID |
|--------------------|---|-----------|
| Automation         | "There is no connection description, Connection failed" error is encountered when running script with an embedded .tct file   | QAT-19438 |
| Automation         | "Could not resolve connection for TRL: sqlserver <sql<br>Azure connection URL&gt; error is encountered when running<br/>an automation script containing an Export or Import<br/>template</sql<br>   | QAT-16883 |
| Connection Manager | GUID number is encountered in the name of the SQL Azure connection when editing the import template   | QAT-18135 |
| Export Wizard      | Duplicated data in exported files for Date, DateTime, and Timestamp datatypes on an Oracle connection   | QAT-18726 |
| Publishing Wizard  | "Incorrect number of arguments for PROCEDURE_toad_<br>automation.toad_auto_set_script_schedule_initial;<br>expected 5, got 4" error is encountered when scheduling<br>the run time for an automation script during the publishing<br>process                                | QAT-18793 |
| Publishing Wizard  | "Error: You may not have permissions to drop this object. Please publish under a different name. Also keep in mind that you can save a copy of the object. PROCEDURE _ toad_automation" error is encountered when republishing an automation script from TDP 6.1 to TIC 6.0 | QAT-19166 |
| Workbook           | "Do you want to save changes made to the information page?" information message is encountered when closing the workbook information page   | QAT-18806 |
| Workbook           | Workbook is not running when clicking on the Execute all or Execute workflow button, and when the workbook contains Excel reports for Pivot Grid and Transform and Cleanse work steps   | QAT-18998 |
| Workbook           | Republishing a workbook file from TDP 6.1 to TIC 6.0 is unsuccessful with "Overwrite Existing Objects" checked  | QAT-18552 |
| Workbook           | Workbook is not created when clicking the "Create new Workbook" button after saving a workbook file without any workflow  | QAT-18831 |

## **Known Issues**

The following is a list of issues known to exist at the time of this release.

| Feature | Platform | Known Issue | Defect ID |
|---------|----------|-------------|-----------|
|         |          |             |           |

| General                  | SAP ASE    | Using SAP ADO.NET client and SAP ODBC driver it is not possible to convert any character set to all other character sets.  |                     |
|--------------------------|------------|--|---------------------|
| General Sybase ASE       |            | Currently, if you open a Toad file in Toad Data Point 3.0 or later that contains a connection to Sybase ASE and was saved in Toad for Data Analysts 2.7 (or earlier) the file opens in an untitled Editor window. Use the following workaround which is for a Query Builder file, but a similar method can be used for any Toad file.  Workaround 1: | N/A                 |
|                          |            | <ol> <li>If you receive a message stating that the saved file<br/>cannot be opened, close the message pop-up. You will<br/>see that your Toad Query Builder document is open in<br/>an Editor window. Send this document to the Query<br/>Builder (Editor   Send to Query Builder).</li> </ol>   |                     |
|                          |            | <ol><li>Save the new Query Builder document as a new Toad<br/>file.</li></ol>  |                     |
|                          |            | Workaround 2:  |                     |
|                          |            | Open the Toad file in Notepad.   |                     |
|                          |            | <ol><li>Use Find and Replace to change all instances of<br/>"sybase" (all lowercase) to "Sybase" (first character<br/>uppercase, with the rest lowercase).</li></ol>   |                     |
| General                  | Excel      | If an Excel file is open in Toad, you cannot open the same file in a separate Excel instance. To review this and other limitations when using Excel in the Web Browser, see "Considerations When Using the WebBrowser Control" at: http://support.microsoft.com/kb/304662.   |                     |
| General                  | Salesforce | After successfully changing the password or token for a Salesforce connection in Toad, attempting to open a Toad document created in a previous version (3.7 or earlier) using this connection results in a "Could not resolve connection" error.  | N/A                 |
|                          |            | <b>Workaround:</b> Recreate the Toad document (Import/Export template, Query Builder file, Automation script, etc.) using Toad Data Point 3.8 or later.  |                     |
| Installation/<br>Upgrade | All        | (MSI installs on Windows 7) If you are using MSI to install Toad on Windows 7 with UAC enabled, you can install a file that adds a "Run as administrator" option when right-clicking the MSI file:   | N/A                 |
|                          |            | http://www.symantec.com/connect/downloads/msi-run-administrator-context-menu-vista   |                     |
|                          |            | Toad Data Point does not support installation paths that contain UNICODE characters.   | N/A                 |
|                          |            | Toad Data Point 3.0 or later doesn't support User IDs that contain Unicode characters.   | ST90367,<br>ST90372 |
|                          |            | The Toad Data Point Read Only installation is read-only for all databases, with the exception of MySQL. If you are using a Read Only installation of Toad Data Point, you will be able to modify a MySQL (and only MySQL) database.  | N/A                 |
|                          |            | Currently, you cannot install Toad Data Point to a path that contains non-English characters. By default, Toad Data Point  | ST66330             |

| Installation | n/a                   | installation process. These merge modules only support English characters.  Workaround (Stand-alone installation): In the Destination Folder page of the installer, only use a destination directory that contains English characters  Previous installations cannot be uninstalled using TDP 6.2 Base & Professional Installer (for 32-bit or 64-bit)  Workaround: Removing Toad Data Point using the Control   | QAT-19245 |
|--------------|-----------------------|--|-----------|
|              |                       | Panel  |           |
| Installation | n/a                   | During installation on Windows 8, some users might encounter a prompt from Windows to install .Net Framework 3.5.  Workaround: In the Windows prompt, click <b>Skip this</b> installation to instruct Windows <i>Not</i> to install .Net Framework 3.5.  | N/A       |
| Connections  | ODBC                  | Currently, Toad does not support ODBC connections to the following databases:  • Sybase Advantage  • Oracle RDB  • Progress OpenEdge  • MySQL ODBC (The ODBC 3.51.17.0 driver is not supported, and attempting to connect using this driver results in columns not displaying for tables.)  Workaround:  Upgrade the MySQL ODBC driver to 3.51.27.00 or later to display table columns.  | ST69744   |
| Connections  | Azure SQL<br>Database | You need to install Microsoft Active Directory Authentication Library (adalsql.msi) to connect to Azure SQL Database using Active Directory Password Authentication.   | QAT-14556 |
| Connections  | Access                | Currently, for a password-protected Access database, selecting Save password in the Connection Properties dialog does not preserve the password for the next Toad session.  Workaround:  1. To open a password-protected Access connection, right-click the connection in the Navigation manager and select Properties.  2. Select the Advanced tab and enter the password.  3. Select the Save password checkbox and click Connect.  Note: This will allow you to connect to the database and save the password for this session of Toad. Repeat the procedure if you re-launch Toad. | ST94125   |
| Connections  | Vertica<br>ODBC       | When using the Vertica ODBC driver version 6.1.1, data containing UTE-8 characters does not display correctly.  Workaround: Right-click the Vertica ODBC connection in the Connections Manager and select Properties. In the Connection Properties dialog, in the General tab, enter the following in the ConnectionString field:  ColumnsAsChar=0   | ST109484  |

| Connections | Amazon<br>Redshift | You might experience problems after a Redshift connection is unexpectedly dropped.   | QAT-2194  |
|-------------|--------------------|--|-----------|
| Connections | Amazon<br>Redshift | After canceling a Redshift query it might continue to run on the server.   | QAT-2195  |
| Connections | Amazon<br>Redshift | When a Redshift connection in Toad is inactive for a period of time, attempting to access the connection can result in an error.   | N/A       |
|             |                    | Workaround: Change the Windows TCP/IP timeout settings as recommended by Redshift. See "To change TCP/IP timeout settings" at http://docs.aws.amazon.com/redshift/latest/mgmt/connecting-firewall-guidance.html.                                     |           |
|             |                    | Caution: Editing your Registry incorrectly can cause serious, system-wide problems. It is advised that you back up your registry before modifying it.  |           |
| Connections | N/A                | Exported connections: A connection file exported from Toad Data Point 3.6 or later cannot be imported into version 3.5 or earlier.   | N/A       |
| Connections | MongoDB            | For a MongoDB 3.0 (or later) connection, the user must have Read/Write privileges in the MongoDB database in order to view sub-tables (MongoDB embedded documents).  | TIC-5520  |
| Automation  | All                | When you use a Set Variable activity with a String type variable for a VARCHAR type column and during its run you input a value that is numerical only you may get a "Error converting data type varchar to numeric." error.                         | QAT-16234 |
|             |                    | Workaround:  Use a convert function in your query so that Toad uses the correct datatype, e.g.:  SELECT * from table WHERE my_varchar_column = TO_CHAR(:BIND_VAR)  |           |
| Automation  | All                | If Toad Data Point 6.2.3 is launched as administrator on Windows 7 systems with UAC turned on and Outlook running, the auto-populate SMTP server info and contact list in Automation Email and Error Emails does not function properly.              | ST80857   |
|             |                    | Workaround:  Submit this information manually. Another option is to either run Toad Data Point 6.2.3 not as administrator, or turn UAC off, or close Outlook when adding the Send Email activity in Automation.                                      |           |
| Automation  | All                | When Toad runs as an application in a Citrix environment, scheduled scripts might not execute if the user who scheduled the tasks is not logged on. In addition, an "Access Denied" error is logged for the scheduled task in the Windows Scheduler. | N/A       |
|             |                    | <b>Workaround:</b> Install and run Toad as a desktop when using Toad with Citrix.  |           |
| Automation  | All                | An 'System.Windows.Automation.Peers.AutomationPeer' sometimes occurs during application start.   | QAT-14566 |
| Data        | ODBC -<br>Ingress  | In some cases, earlier Ingress ODBC drivers display an<br>"Invalid number of columns or parameters specified" error<br>message when displaying data that has Unicode characters.   | N/A       |

|                                       |                                   | Workaround: Download the latest Ingres 9.3 ODBC driver.  |           |
|---------------------------------------|-----------------------------------|--|-----------|
| Data Report<br>Wizard                 | N/A                               | Report tab does not appear when clicking the Finish button in Toad Data Report Wizard  Workaround:  Avoid utilizing the Finish button in the Toad Data Report  Wizard until reaching the "What style would you like" step  | QAT-19068 |
| Execution<br>Plan                     | SQL Server                        | You cannot generate an estimated execution plan for a local temporary table because the execution plan uses a different connection to generate the plan and does not know about the temp table.  Workaround: Use the actual execution plan button to generate execution plans for SQL that contains a temp table.  | N/A       |
| Export Wizard/<br>One Click<br>Export | Access,<br>Excel                  | <ul> <li>When exporting fractional seconds:</li> <li>When exporting to an Access Database File, exports do not support fractional seconds, so the additional data is not exported.</li> <li>When exporting to an Excel instance, exports support only 3-digits for fractional seconds. However, if you export to an Excel file, it supports all fractional seconds.</li> </ul> | N/A       |
| Export Pivot<br>Grid                  | CSV                               | When the "Use current regional settings" option is enabled in CSV settings, it doesn't apply to the exported Pivot Grid  | QAT-18992 |
| Export Pivot<br>Grid                  | CSV                               | Title: When exporting a Pivot Grid, if the "Always quote strings/char" option is checked, it is applied to all data types in the exported CSV file   | QAT-18981 |
| Export Pivot<br>Grid                  | Excel/CSV                         | When exporting a Pivot to an Excel or CSV file without any suffix and without overwriting the existing file, three successive messages about file existence appear   | QAT-18990 |
| Export<br>Dimensional<br>View         | CSV                               | SQL code is not included in the exported CSV file if the<br>"Include SQL statement in output file" option is checked when<br>exporting Dimensional View  | QAT-19033 |
| Import Wizard                         | Excel                             | Attempting to import data that was exported to an Excel instance where the fractional seconds were truncated results in an error.  | N/A       |
|                                       |                                   | Attempting to import data from a template that contains multiple worksheets results in an error.   | ST77978   |
|                                       | ODBC - DB2<br>iSeries,<br>Netezza | Currently, the <b>Truncate table</b> checkbox is disabled on the Select Target page when using an ODBC connection to a DB2 iSeries or Netezza database.  | ST77986   |
|                                       | Oracle, DB2                       | When importing data using the Add Query feature, BLOB data is not imported even though the dialog and log indicate that the import was successful.   | ST77255   |
| Library                               | N/A                               | A UAC setting at the highest level might interfere with the ability to drag a file to the Library window (from Windows Explorer) to add it to the Library.  Workaround: Set UAC to the default level to enable adding a  | N/A       |

| Toad.  If you upgrade to Toad Data Point 3.6 from a previous version, Local Storage upgrades silently and can no longer be used by the previous version of Toad Data Point (3.5 or earlier).  If you plan to uninstall 3.6 after installing it and then resume using a previous version, backup your Local Storage data prior to installing 3.6.  To backup Local Storage data  1. Navigate to C:\Users\username\AppData\Local\Quest Software\Toad Data Point Hub Data.  2. Make a copy of the Toad Data Point Hub Data folder and save it using a new name (such as Toad Data Point Hub Data 3.5 backup). If you uninstall 3.6, just move this copy back and use the original folder name.  Object Sybase ASE When viewing a table that contains a BIGTIME data type column, attempting to select the Data tab causes Toad to unexpectedly quit.  Sybase ASE Currently, only foreign key constraints can be added or modified for existing Sybase ASE tables. | QAT-3812<br>N/A |
|--|-----------------|
| Object Explorer/ Database Explorer  Object Sybase ASE When viewing a table that contains a BIGTIME data type column, attempting to select the Data tab causes Toad to unexpectedly quit.  Sybase ASE Currently, only foreign key constraints can be added or modified for existing Sybase ASE tables.  Oracle 11g On the Create/Alter User window, if you are modifying a password, you must enter the password in the proper case.  | N/A             |
| Explorer/ modified for existing Sybase ASE tables.  Database Explorer  Oracle 11g On the Create/Alter User window, if you are modifying a password, you must enter the password in the proper case.  |                 |
| Explorer Oracle 11g On the Create/Alter User window, if you are modifying a password, you must enter the password in the proper case.  | ST55111         |
| If you enter the password in lowercase on the Create/Alter User window, and the generated script has a SQL command containing the password in lowercase, you will need to type   | ST66705         |
| the password in lowercase to login.  If you enter the password in uppercase on the Create/Alter User window, and the generated script has a SQL command containing the uppercase in lowercase, then you will need to type the password in uppercase to login.  |                 |
| Publishing N/A Users with Active Directory authentication and with TIC 4.0.3 Wizard and TDP 5.0.3 will not be able to see automation logs. This issue does not occur when TIC and TDP are the same versions.   | QAT-14578       |
| Query/ All The copy of the sub-query that contains the Union All operator guery Builder is created after the connection in the Workflow is changed   | QAT-17267       |
| Query/ All The Query Builder currently uses a 24-hour format for timestamps. Attempting to run a query with a date range that includes a 12-hour timestamp format results in incorrect formatting of the timestamp.  | ST78729         |
| Query/ Local Storage Currently, in a cross-connection query using Local Storage, Toad does not support quoted table alias names (example, the table alias "foo bar"). Quoted column names are supported.   | ST86483         |
| Save As Dialog  (Library)  For some users who enabled the <b>Automatically add files to library on open</b> feature, the <b>Save</b> and <b>Cancel</b> buttons in the  "Save As" dialog are disabled. This issue was encountered in a Windows 10 environment. See knowledge base article   |                 |

|                                 |     | KB235265.  Workaround 1: Press Enter when the Save As dialog is open to save your file.  Workaround 2: Select Tools   Options   Environment   General and clear the Automatically add files to library on open check box. If you use this workaround, newly-saved files and opened files are no longer automatically added to the Library.  |           |
|---------------------------------|-----|---|-----------|
| Toad<br>Intelligence<br>Central | All | When data includes high-precision numbers (i.e., those with a large number of decimal places), results from publishing to Intelligence Central may not always be as expected. In some cases, data may be truncated to include not more than 15 significant digits.  | N/A       |
| Toad<br>Intelligence<br>Central | N/A | Background: In Toad Data Point 3.5 or later, your Intelligence Central user name must be lower-case.  Issue: In Toad Data Point 3.5 (or later), if you attempt to open a previously-saved connection to Intelligence Central 2.2 (or earlier) in which the user name contains upper-case letters, the connection will error.  Solution: Upgrade to Intelligence Central 2.3.  | N/A       |
| Data Compare                    | N/A | Data Compare cannot be performed on a very large number of tables with many columns. If maximum compilation size is exceeded you will receive a message with a recommendation to lower the number of tables or columns compared   | QAT-14218 |
| User Interface                  | N/A | Issue: Toolbar sub-menus and buttons disappear when selected. If you experience this issue, use the following workaround.  Workaround:  1. In Toad, select Help   About and select the Application Data Directory link to open this directory. Then exit Toad.  2. In the App Data directory, open the Session sub-directory and delete the Analyst.tss file. Restart Toad.  3. In Toad, select Tools   Configuration Wizard. Click Finish to close the wizard without selecting an option. The default option will be applied. | QAT-6045  |
| Workbook                        | N/A | When you disconnect in Query Builder Toad may throw an error.  Workaround: Backup your Workbook by clicking Save As and restart Toad Workbook.  | N/A       |

# **Third Party Known Issues**

The following is a list of third party issues known to exist at the time of release of Toad Data Point 6.2.3.

| Feature                | Platform | Known Issue  | ID  |
|------------------------|----------|--|-----|
| Connect to<br>Database | DB2      | If you are using the DB2 Client version 9.5, 9.7, or 10.1 in a Windows 8 or Windows Server 2012 environment, follow the instructions in IBM DB2 Technote 1618434: http://www-01.ibm.com/support/docview.wss?uid=swg21618434. | N/A |
| Connect to<br>Database | Excel    | The following error is encountered when attempting to create a connection to an extremely large Excel file (for example, 20 MB or  | N/A |

| Feature                                  | Platform         | Known Issue   | ID  |
|--|------------------|---|-----|
|  |                  | larger): "Microsoft. ODBC Excel Driver. System resource exceeded."  |     |
|  |                  | For more information, see   |     |
|  |                  | http://www.toadworld.com/products/toad-data-  |     |
|  |                  | point/f/36/p/20201/40998.aspx.  |     |
|  |                  | Workaround: Convert the Excel file to a CSV file.   |     |
| Connect to<br>Database                   | Oracle           | (Oracle 10.2.0.1 client only) Attempting to connect to an Oracle database From Toad using the 10.2.0.1 Oracle client results in the following error: "ORA-24909: call in progress. Current operation canceled". This is a known issue with this Oracle client (http://www.dbmotive.com/oracle_error_codes.php?errcode=24909). | N/A |
|  |                  | <b>Workaround:</b> Upgrade your Oracle client to a later version and connect to the Oracle database.  |     |
| Connect to<br>Database                   | Oracle 11 only   | When connecting to Oracle 11, you must enter the password in the proper case because passwords are case-sensitive.  | N/A |
| Toad Data<br>Point<br>Automation         | All              | Automation in Toad Data Point 3.3 or later requires .NET Framework 4.5 (or later). If you are using .NET Framework 4.0 without .NET Framework 4.5 (such as in Windows XP), you may encounter the following:   | N/A |
|  |                  | <ul> <li>After running a scheduled Automation script, Toad<br/>generates an error message even though the script<br/>executes successfully.</li> </ul>  |     |
|  |                  | <ul> <li>In a Toad Intelligence Central environment, after running<br/>any published Automation script (scheduled or un-<br/>scheduled), Toad generates an error message even<br/>though the script executes successfully.</li> </ul>   |     |
|  |                  | <b>Workaround:</b> Upgrade your Windows OS to Windows 7 and install .NET Framework 4.5 or later.  |     |
| Data                                     | ODBC-DB2<br>z/OS | In compatibility mode, the ODBC driver does not return enough information for the CommandBuilder to correctly generate update or insert statements.   | N/A |
| Editor                                   | Teradata         | If you experience performance issues using a Teradata connection, especially when using code completion in the Editor, use the Teradata Non-X views (instead of the X views).   | N/A |
|  |                  | To use Teradata Non-X views   |     |
|  |                  | <ul> <li>Select Tools   Options   Database   Teradata and select<br/>the Use Non-X views in Object Explorer option.</li> </ul>  |     |
| Export<br>Wizard/<br>One Click<br>Export | All              | To export to an Office 2003 or 2007 Excel instance, the Office Primary Interop Assemblies (PIAs) must be installed. You can install the PIAs from one of the following locations:  2003 PIAs:   | N/A |
|  |                  | http://www.microsoft.com/downloads/details.aspx?FamilyID=3c9a<br>983a-ac14-4125-8ba0-d36d67e0f4ad&DisplayLang=en  |     |
|  |                  | 2007 PIAs:  |     |
|  |                  | http://www.microsoft.com/downloads/details.aspx?familyid=59DA<br>EBAA-BED4-4282-A28C-B864D8BFA513&displaylang=en  |     |
| Export<br>Wizard/                        | Excel            | Avoid using Excel for exporting if your data has numeric values that  | N/A |

| Feature                                     | Platform                         | Known Issue  | ID      |
|---|----------------------------------|--|---------|
| One Click<br>Export                         |                                  | require a high precision because Excel's precision is limited to 15 digits. If you export numbers with more precision, the values are rounded. If you export boundary numbers (max, min), rounded numbers will exceed the data type limit.             |         |
| Import<br>Wizard                            | DB2                              | When importing data using the Add Query feature and selecting a Single new table, TIMESTAMP data types are mapped to DATETIME data types.  | N/A     |
| Object<br>Explorer                          | Cloudera<br>Impala               | A view is represented as a table in Impala, so views display as tables in Toad. For more information, see https://issues.cloudera.org/browse/IMPALA-1697.  | N/A     |
| Object<br>Explorer/<br>Database<br>Explorer | Teradata                         | You may experience issues if you attempt to view object details and your Teradata .Net Data Provider version does not correspond to the Teradata database version to which you are connecting. Issues include:   | N/A     |
|   |                                  | <ul> <li>Object details for a View containing a DATE data type<br/>column do not display.</li> </ul>   |         |
|   |                                  | <ul> <li>Object details for a Table containing a NUMBER data type<br/>column do not display.</li> </ul>  |         |
|   |                                  | <b>Workaround:</b> Install the Teradata .Net Data Provider version that corresponds with the Teradata database version to which you are connecting. For example, if connecting to Teradata database version 14, use Teradata .Net Data Provider 14.11. |         |
| Object<br>Explorer/<br>Database<br>Explorer | DB2 iSeries                      | The primary Key column of an iSeries table displays as Nullable in the Database Explorer even though the Not Null checkbox was not selected when creating the table.   | N/A     |
| Query<br>Builder                            | Sybase ASE                       | Cross-connection query: Sybase has difficulty dealing with numeric literals in queries. You may encounter the following error:   | ST96868 |
| Buildoi                                     |                                  | Implicit conversion from datatype 'CHAR' to 'INT' is not allowed. Use the CONVERT function to run this query.  |         |
|   |                                  | when attempting to execute a cross-connection query such as:   |         |
|   |                                  | <pre>Select * from table where numeric_column = 50</pre>   |         |
|   |                                  | <b>Work-around:</b> Change the query to something similar to the following using the cast function:  |         |
|   |                                  | <pre>Select * from table where numeric_column = CAST</pre>   |         |
| Query<br>Builder                            | Cassandra<br>and<br>Excel/Access | <b>Cross-connection query:</b> A query between Cassandra and either Excel 2010 or Access 2010 might fail to execute and display a lost-connection error.   | N/A     |
|   |                                  | Workaround: Upgrade to Excel 2013 or Access 2013 (or later).   |         |

# **Getting Started**

## **Contents of the Release Package**

The Toad release package contains the following products:

- 1. Toad Data Point 6.2.3
- 2. Product Documentation, including:
  - Installation Guide
  - Online Help

- · Release Notes
- User Guide
- · Getting Started Guide

#### **Installation Instructions**

See the Toad Data Point Installation Guide for more information.

# **Product Licensing**

#### Toad Data Point with offline license keys

To activate a trial:

- 1. Go to the trial download web page, accessed through the product page.
- 2. Select Download Free Trial.
- 3. Log in to your account or register.
- 4. Accept the license terms.
- 5. Download the trial file.

To activate a purchased commercial licensel:

- 1. Go to the Licenses option in the top-right corner and select Manage Licenses.
- 2. In the Licensing dialog, enter your license (Authorization) key.
- 3. Enter the site message included with the license key.

#### Toad Data Point Subscription with online licensing

Toad Data Point Subscription requires you to sign in with your Quest.com account.

Licenses are tied to your account giving you the flexibility to use Toad from multiple computers without having to move your license.

Sign in with existing Quest.com account:

- 1. Enter your account email address and password when prompted.
- 2. If you already have a Toad Data Point Subscription license, no further action is needed.
- 3. If you do not have a Toad Data Point Subscription license, see Activating a new license below.

Create a new Quest.com account:

- 1. Select Sign up for a new account.
- 2. Enter your account details and select Sign Up.
- 3. A confirmation email is sent containing a verification code.
- 4. Enter the code from the email and select Verify.

Activating a new license:

- 1. Toad Data Point Subscription automatically provides a fully functioning, 30-day Trial license.
- 2. To purchase a new license, click Buy Now from Toad's title bar.
- 3. After completing your transaction, restart Toad and your license is automatically detected.
- 4. To manage licenses, select Manage licenses online beneath your account shown at the top-right of Toad.

NOTE: You can view your licenses from within Toad by selecting Help | About

## Globalization

This section contains information about installing and operating this product in non-English configurations, such as those needed by customers outside of North America. This section does not replace the materials about supported platforms and configurations found elsewhere in the product documentation.

This release is Unicode-enabled and supports any character set. It supports simultaneous operation with multilingual data. This release is targeted to support operations in the following regions: North America, Western Europe and Latin America, Central and Eastern Europe, Far-East Asia, Japan.

This release has the following known capabilities or limitations: If the user overrides the default installation path during installation, the new path specification cannot contain Unicode characters.

## **About Us**

Quest creates software solutions that make the benefits of new technology real in an increasingly complex IT landscape. From database and systems management, to Active Directory and Office 365 management, and cyber security resilience, Quest helps customers solve their next IT challenge now. Around the globe, more than 130,000 companies and 95% of the Fortune 500 count on Quest to deliver proactive management and monitoring for the next enterprise initiative, find the next solution for complex Microsoft challenges and stay ahead of the next threat. Quest Software. Where next meets now. For more information, visit www.quest.com.

#### **Contact Quest**

For sales or other inquiries, visit www.quest.com/contact.

#### **Technical Support Resources**

Technical support is available to Quest customers with a valid maintenance contract and customers who have trial versions. You can access the Quest Support Portal at https://support.quest.com.

The Support Portal provides self-help tools you can use to solve problems quickly and independently, 24 hours a day, 365 days a year. The Support Portal enables you to:

- · Submit and manage a Service Request
- View Knowledge Base articles
- · Sign up for product notifications
- Download software and technical documentation
- · View how-to-videos
- · Engage in community discussions
- · Chat with support engineers online
- · View services to assist you with your product

# Copyright

© 2024 Quest Software Inc.

ALL RIGHTS RESERVED.

This guide contains proprietary information protected by copyright. The software described in this guide is furnished under a software license or nondisclosure agreement. This software may be used or copied only in accordance with the terms of the applicable agreement. No part of this guide may be reproduced or transmitted in any form or by any means, electronic or mechanical, including photocopying and recording for any purpose other than the purchaser's personal use without the written permission of Quest Software Inc.

The information in this document is provided in connection with Quest Software products. No license, express or implied, by estoppel or otherwise, to any intellectual property right is granted by this document or in connection with the sale of Quest Software products. EXCEPT AS SET FORTH IN THE TERMS AND CONDITIONS AS SPECIFIED IN THE LICENSE AGREEMENT FOR THIS PRODUCT, QUEST SOFTWARE ASSUMES NO LIABILITY WHATSOEVER AND DISCLAIMS ANY EXPRESS, IMPLIED OR STATUTORY WARRANTY RELATING TO ITS PRODUCTS INCLUDING, BUT NOT LIMITED TO, THE IMPLIED WARRANTY OF MERCHANTABILITY, FITNESS FOR A PARTICULAR PURPOSE, OR NON-INFRINGEMENT. IN NO EVENT SHALL QUEST SOFTWARE BE LIABLE FOR ANY DIRECT, INDIRECT, CONSEQUENTIAL, PUNITIVE, SPECIAL OR INCIDENTAL DAMAGES (INCLUDING, WITHOUT LIMITATION, DAMAGES FOR LOSS OF PROFITS, BUSINESS INTERRUPTION OR LOSS OF INFORMATION) ARISING OUT OF THE USE OR INABILITY TO USE THIS DOCUMENT, EVEN IF QUEST SOFTWARE HAS BEEN ADVISED OF THE POSSIBILITY OF SUCH DAMAGES. Quest Software makes no representations or warranties with respect to the accuracy or completeness of the contents of this document and reserves the right to make changes to specifications and product descriptions at any time without notice. Quest Software does not make any commitment to update the information contained in this document.

If you have any questions regarding your potential use of this material, contact:

Quest Software Inc.

Attn: LEGAL Dept

4 Polaris Way Aliso Viejo, CA 92656

Refer to our web site (www.guest.com) for regional and international office information.

#### **Patents**

Quest Software is proud of our advanced technology. Patents and pending patents may apply to this product. For the most current information about applicable patents for this product, please visit our website at www.quest.com/legal.

This product includes patent pending technology. For the most current information about applicable patents for this product, please visit our website at www.quest.com/legal.

#### **Trademarks**

Quest, Quest Software, Benchmark Factory, Spotlight, LiteSpeed, SQL Navigator, vWorkspace, Toad, and the Quest logo are trademarks of Quest Software Inc. in the U.S.A. and other countries. For a complete list of Quest Software trademarks, please visit our website at www.quest.com/legal. Microsoft, Windows, Windows Server, Visual Studio, SQL Server, SharePoint, Access and Excel are either registered trademarks or trademarks of Microsoft Corporation in the United States and/or other countries. Oracle is a trademark or registered trademark of Oracle and/or its affiliates in the United States and other countries. Citrix® and XenApp™ are trademarks of Citrix Systems, Inc. and/or one or more of its subsidiaries, and may be registered in the United States Patent and Trademark Office and in other countries. SAP is the registered trademark of SAP AG in Germany and in several other countries. IBM and DB2 are registered trademarks of International Business Machines Corporation. MySQL is a registered trademark of MySQL AB in the United States, the European Union and other countries. Google and Google Analytics are registered trademarks of Google Inc. PostgreSQL is a registered trademark of the PostgreSQL Community Association of Canada. Subversion is a trademark of the Apache Software Foundation. Snowflake® is a registered trademark of Snowflake Inc. in the United States and/or other countries. All other trademarks, servicemarks, registered trademarks, and registered servicemarks are property of their respective owners.

Toad Data Point 6.2.3 Release Notes Monday, April 29, 2024